
Menu Route Map



```
mer/Energy Settings
           (UTC-12:00) International Date Line West to (UTC-05:00)

Eastern Time (US & Canada) to (UTC+14:00) Kiritimati
           Daylight Saving Time Settings
           Off
                 Start: Month, Week, Day
End: Month, Week, Day
   -Date Format
     YYYY MM/DD, MM/DD/YYYY, DD/MM YYYY
        12 Hour (AM/PM), 24 Hour
   Auto Reset Time
        Set This Function
             -Off
          On Set Time
                       1 to 2 to 9 (min.)
    Function After Auto Reset
     Default Function, Selected Function
    Auto Sleep Time
     1 to 60 (min.)
        Set This Function
          On (0:00 to 12:59 AM/PM)
       ep Mode Exit Time Settings
     Set This Function
           On
                  └─(0:00 to 12:59 AM/PM)
```

```
Select Wired/Wireless LAN
 Wired LAN, Wireless LAN
Wireless LAN Settings
       Select Access Point
Enter Manually
            Security Settings
                     -None
                      -WFP
                             Dpen System
WEP Key 1 to 4
                              WEP Key 1 to 4
                      WPA/WPA2-PSK
     -WPS Push Button Mode
    WPS PIN Code Mode
      Power Save Mode
        nnection Information
        —MAC Address
         -Wireless LAN Status
        -Latest Error Information
         -Channel
          SSID Settings
           Security Settings
       Power Save Mode
  ect Connection Settings
       L_On
                -Direct Connection Termination
                   Automatically Terminate Session
                        Off
On
Time Until Session Terminates
                           -Off
                     ess Point Mode Settings
                  Use Custom SSID
                       On SSID
                       e Custus.

Off
On
Network Key
                      -Use Custom Network Key
                Keep Enabled If SSID/Ntwk Key Spcfd*
                Config. IP Address For Direct Conn.
                   192,168,22,1
Easy Connection via PC
```

```
-Auto Acquire
                    —Off
                               Select Protocol
Off, DHCP
                              Auto IP
                                Off, On
             Manually Acquire
              IP Address: 0.0.0.0
                  -Subnet Mask: 0.0.0.0
              Gateway Address: 0.0.0.0
      -DHCP Option Settings
          —Acquire Host Name
           -DNS Dynamic Update
           -Acquire DNS Server Address
              └─Off. On
            Acquire Domain Name
—Off, On
            Acquire WINS Server Address

Off, On
           -Acquire SMTP Server Address
             Off, On
             Acquire POP Server Address
              └─Off. On
 IPv6 Settings
                  Stateless Address Settings
                       -Stateless Address Settings
                         └─Off, On
                        Check Settings
                          Stateless Address
Prefix Length
                  DHCPv6 Settings
                       -Use DHCPv6
                         └─Off, On
                        Check Settings
                         Stateful Address
Prefix Length
                  -DHCP Option Settings
                       -Acquire Domain Name
     -Check IPv6 Settings
           -Primary DNS Server: 0.0.0.0
        Secondary DNS Server: 0.0.0.0
       DNS Host Name/Domain Name Settings
             —Host Name

—Domain Name
              Use IPv4 Host/Domain
                       -Off
                        Host Name

Domain Name
       DNS Dynamic Update Settings
              L_DNS Dynamic Update
                   Off
On
                                 -0 to 24 to 48 (hr.)
              DNS Dynamic Update
                    Off
On
                             -Register Manual Address
                               └─Off. On
                              Register Stateful Address
                              Register Stateles
                                  Off, On
                             -DNS Dynamic Update Interval
       mDNS Settings
                   Off
On
              LISE mDNS
                    Off
On
                                  -Off
 VINS Settings
  WINS Resolution
       Off
On
WINS Server Address: 0.0.0.0
 LPD Settings
     Use LPD Printing
☐Off, On
     -RX Timeout
        1 to 5 to 60 (min.)
RAW Settings
  Use RAW Printing
     -RX Timeout
        └─1 to 5 to 60 (min.)
 VSD Settings
  -Use WSD Printing
        └─Off, On
     -Use WSD Browsing
        └─Off. On
     Use WSD Scanning
      -Use Computer Scanning
        Off, On
    —Use Multicast Discovery
-Use FTP PASV Mode
Use HTTP

Off, On
I Ise IPSe
     Off, On
Port Number Settings
  LPD _____1 to 515 to 65535
     -RAW
        1 to 9100 to 65535
      -WSD Multicast Discovery
        L_1 to 80 to 65535
        1 to 427 to 65535
    — .
−POP3
—1 to 110 to 65535
       1 to 25 to 65535
     -FTP
```

└─1 to 21 to 65535 SNMP 1 to 161 to 65535

```
1300, 1400, 1500
         -SNMPv1 Settings
             └─Off. On
           -SNMPv3 Settings
             Off. On
            Acquire Printer Mngt. Info. from Host Off, On
         Format Host Rsrcs. MIB to RFC2790
      Use Dedicated Port
       └─Off, On
      Dedicated Port Auth. Metho
       Mode 1, Mode 2
       Wait Time for Conn. at Sta
       └─0 to 300 (sec.)
      Ethernet Driver Settings
           -Auto Detect
                        Communication Mode
                         Half Duplex, Full Duplex
                        -Ethernet Type
                          10BASE-T, 100BASE-TX, 1000BASE - T
          MAC Address
      Use IEEE 802.1X
       irewall Settings
            Inbound Filter
                    └─Off, On
            IPv6 Address Filter
                 Outbound Filter
☐Off, On
                  Inbound Filter
                   Off, On
            MAC Address Filter
                 Outbound Filter
                  Inhound Filter
                    └─Off, On
           le Cloud Print Settings
         Use Google Cloud Print
             Off. On
        Google Cloud Print Regist. Status
      Device Settings Management
       └─Off, On
          itoring Service
       └─<mark>Off</mark>, On
     Initialize Network Settings
Settings marked with "*" may not be displayed depending on the model you are using, options, or other setting items.
  USB Settings
        Use as USB Device
           Use USB Storage Device
       nvert Screen Colors
       Five Levels
       Message Display Time
      1 to 2 to 5 (sec.)
   djustment/Maintenance
```

```
mage Quality
 Adjust Copy Image
 uto Correction Settings
 Auto Adjust Image Regularly
Gff, When Turning Main Power ON, After Printing First Job
     Correct Print Color Mismatch
       After Printing First Job, When Turning Main Power ON
Correct Print Color Mismatch
Black Text Processing for Color
      eeder
Seven Levels
    Platen Glass
    st Print Position
     Multi-Purpose Tray
          -Adjust Vertically (Front Side)
              -0.20" to 0.00" to + 0.20" (-5.0 to 0.0 to + 5.0 (mm))
             Adjust Horizontally (Front Side)
              -0.20" to 0.00" to + 0.20" (-5.0 to 0.0 to + 5.0 (mm))
           -Adjust Vertically (Back Side)
              -0.20" to 0.00" to + 0.20" (-5.0 to 0.0 to + 5.0 (mm))
             Adjust Horizontally (Back Side)
                 -Adjust Vertically (Front Side)
-0.20" to 0.00" to + 0.20" (-5.0 to 0.0 to + 5.0 (mm))
            Adjust Horizontally (Front Side)

-0.20" to 0.00" to + 0.20" (-5.0 to 0.0 to + 5.0 (mm))
             Adjust Vertically (Back Side)
              -0.20" to 0.00" to + 0.20" (-5.0 to 0.0 to + 5.0 (mm))
           -Adjust Horizontally (Back Side)
               -0.20" to 0.00" to + 0.20" (-5.0 to 0.0 to + 5.0 (mi
          —Adjust Vertically (Front Side)

—-0.20" to 0.00" to + 0.20" (-5.0 to 0.0 to + 5.0 (mm))
           -Adjust Horizontally (Front Side)
              -0.20" to 0.00" to + 0.20" (-5.0 to 0.0 to + 5.0 (mm))
             Adjust Vertically (Back Side)
-0.20" to 0.00" to + 0.20" (-5.0 to 0.0 to + 5.0 (mm))
            Adjust Horizontally (Back Side)
                  -0.20" to 0.00" to + 0.20" (-5.0 to 0.0 to + 5.0 (mm))
     Special Paper Processing
          -Manual Back Side Print (2-Sided Only)
                  -Multi-Purpose Tray
                     └─Off, On
                  −Drawer 1

└──<mark>Off</mark>, On
            -Rough Surface Paper Mode
              Multi-Purpose Tray
                  -Drawer 1
                 —Drawer 2<sup>*</sup>

└─<mark>Off</mark>, On
                 . Flap Closing Prevention
            Env. Flap C
             Paper Wrinkle Correction
            -Paper Curl Correction
              Cff Mode 1 Mode 2
```


luce Ppr. Sticking at Output

Off. On

```
Off, On
               ow Humidity Mode
              Reduce Ghosting 1
               └─Off, On
              Reduce Ghosting 2
               └─Off. On
               tegularly Clean Fix. Assembly

Auto, Level 1, Level 2, Level 3
               uto Clean Fixing Assembly
               —Off
—On
                          -Multi-Purpose Tray
                            └─Off, On
                          -Drawer 1
                            └─Off, On
                          Drawer 2<sup>*</sup>
—Off, On
             Rdc. Condens. (1-Sd->2-Sd Prt)
Off, On
              Rdc Condens. (Consec 2-Sd Prt)
                ---Off, Mode 1, Mode 2
              Correct Uneven Gloss
              └─Off, On
              Corr. Void on Paper Back Side
              Off, On

Reduce Formation of Water
               └─Off. On
             Corr. Img. Corrup. by Ppr Dust
              Prevent Fogging
              Reduce Drum Streak
              └─Off. On
              Reduce Toner Flaking
Off, Mode 1, Mode 2
              Reduce Toner Fixing Stain 1
                Off, On
              Reduce Toner Fixing Stain 2
              Auto, Mode 1, Mode 2
             Auto Detect B&W/Color Original
               Mode 1, Mode 2
             Rdc. Faint Print After Rplc. Cart.
               └─Off. On
           ove Streaks from Scan Area
       Off, On
Settings marked with "*" may not be displayed depending on the model you are
```



Function Settings

```
- Multi-Purpose Tray
                            Off, On
                         -Drawer 1

└─Off, On
                         Drawer 2
                            └─Off, On
                         -Multi-Purpose Trav
                         -Drawer 1
                           L_Off. On
                         Drawer 2*

Off, On
                         e/Fax / Receive
                      Multi-Purpose Tray
                           └─Off. On
                         -Drawer 1
└─Off, On
                        -Multi-Purpose Tray
                           └─Off, On
                        -Drawer 1
                           Off, Or
                         Drawer 2
                           LOff. On
                     aper Feed Method
                 -Multi-Purpose Tray
                    Drawer 1
                   Drawer 2
          Auto Delete Suspended Jobs
                   et This r.v..
Off
On
Set Time
L0 to 5 to 240 (min.)
       Auto Online
            Auto Offline
               Set This Function
                    Off
On
                          Set Time
___1 to 5 to 60 (min.)
            Output File Image Settings
               YChCr TX Gamma Value
                     Gamma 1.0, Gamma 1.4, Gamma 1.8, Gamma 2.2
            OCR (Text Searchable) Settings
                     └─Off, On
             256-bit AES Set. (Encrypt. PDF)
            Acrobat 9.0 or Equivalent, Acrobat 10.0 or Equivalent
Settings marked with "*" may not be displayed depending on the model you are using, options, or other setting items.
```

Menu Route Map

```
Number of Copies
   Multi-Purpose Tray, Drawer 1, Drawer 2, Auto Select
Paper (LTR/LGL)
 Nine Levels
     -Adjust Background Density
           -Auto
             Adjust (Manual)
                  -Nine Levels
                  -Density by Color
                        - Red: Nine Levels
                        -Blue: Nine Levels
     Custom Ratio, 100% Direct, Auto, 400% Max, 200%, 129%
      STMT->I TR. 78% | GI ->I TR. 64% | TR->STMT. 50%, 25%
 Off, 1-Sided->2-Sided, 2-Sided->2-Sided, 2-Sided->1-Sided 
Orig./Fin. Type
 Off, 2 on 1, 4 on 1, Layout
 Original Type
  Text/Photo/Map (Speed), Text/Photo/Map,
Text/Photo/Map (Quality), Printed Image, Text
 └─Off. On
 rase Frame
 olor Balance
     -Yellow/Magenta/Cyan/Black
        17 Levels
   -Fine Adjust
               High: 17 Levels
                -Medium: 17 Levels
                 Low: 17 Levels
```

Settings marked with "*" may not be displayed depending on the model you are using, options, or other settino items

```
Prioritize Driver Settings When Printing
    Off
On
                     Action When Size Mismatch
                          Force Output, Display Error
        Prioritize Driver Settings
             Off
On
Action When Size Mismatch
     Drawer 2*
— Prioritize Driver Settings
             Off
                     Action When Size Mismatch
                              -Force Output, Display Error
 1 to 999
2-Sided Printing
 └─Off. On
Paper Size Override
  └─Off, On
 rint Quality
            Yellow/Magenta/Cyan/Black
                     High/Medium/Low
     −Toner Save

└── Off, On
      Gradation
High 1, High 2
      -Density Fine Adjustment
-Five Levels
      -Resolution
        1200 dpi, 600 dpi
      Special Smoothing Mode
        Mode 1, Mode 2, Mode 3, Mode 4, Mode 5, Mode 6
       Foner Volume Correction
        Standard, Gradation Priority, Text Priority
      Line Control
        Resolution Priority, Gradation Priority
       Width Adjustment
              Text, Line, Text and Line
          anced Smoothing
        -Advanced Smoothing
             Off, Level 1, Level 2
           Apply to Graphics Off, On
            Apply to Text Off, On
           lation Smoothing
            -Gradation Smoothing
-Off, Level 1, Level 2
            Apply to Graphics Off, On
           Apply to Images*
     -Enhance Text for B&W Printing
    -Binding Location
       Long Edge, Short Edge
        -1.90 to 0.00 to +1.90 (inches) or -50.0 to 00.0 to
      Offset Short Edge (Front)
        -2.00 to 0.00 to +2.00 (inches) or -50.0 to 00.0 to +50.0 (mm)
     Offset Long Edge (Front)
       -2.00 to 0.00 to +2.00 (inches) or -50.0 to 00.0 to +50.0 (mm)
      Offset Short Edge (Back)
        -2.00 to 0.00 to +2.00 (inches) or -50.0 to 00.0 to
            +50.0 (mm)
   Offset Long Edge (Back)
        -2.00 to 0.00 to +2.00 (inches) or -50.0 to 00.0 to
            +50.0 (mm)
Auto Skip Error
  └─Off, On
  5 to 15 to 300 (sec.)
 Personality
  Lauto, PS*, PCL*, PDF, XPS, Imaging
  Auto (Color/B&W), Black & White
  compressed Image Output

Output, Display Error
  rioritize MP Tray
└─Off, On
```

```
- Frror Diffusion
                         Off, On
                                   Graphics
                                       Resolution, G
                                   Image ____Resolution, Gradation
           Matching Method
             General, Perceptual, Colorimetric, Vivid Photo
       -Gray Compensation
-Text/Graphics/Image
                           Off. On
           Paper Save ___Off, On
          Orientation
Portrait, Landscape
        -Font Number
          Point Size 4.00 to 12.00 to 999.75 (point)
        Pitch*
___0.44 to 10.00 to 99.99 (cpi)
             └─5 to 60 to 128 (lines)

    ARABICS, DESKTOP, GREEKS, HEBREW7,
    HEBREWS, ISO4, ISO6, ISO11, ISO15, ISO17,
    ISO21, ISO60, ISO69, ISOCYR, ISOGRK, ISOHEB,
    ISOL1, ISOL2, ISOL5, ISOL6, ISOL9, LEGAL,

                      MATH8, MCTEXT, MSPUBL, PC775, PC8, PC850, PC851, PC852, PC858, PC862, PC864, PC866,
                    PC8DN, PC8GRK, PC8TK, PC1004, PIFONT, PSMATH, PSTEXT, ROMANB, ROMANB, VNINTL, VNMATH, VNUS, WIN30, WINARB, WINBALT, WINCYR, WINGRK, WINL1, WINL2, WINL5
        -Custom Paper
            Coff. On
          Unit of Measure Millimeter, Inch
            dimension
3 to 8 1/2 (inches) or 77 to 216 (mm)
            5 to 14 (inches) or 127 to 355 (mm)
          Append CR to LF
             L_Yes No
            Enlarge A4 Print Width
            └─Off, On
              Error Diffusion
Off, On
                                −Text

∟_Re
                                      Graphics
Resolution, Gradation
                                 -Image
└── Resolution, Gradation
         Matching Method
            General, Perceptual, Colorimetric, Vivid Photo
          Gray Compensation
            Text/Graphics/Image
        BarDIMM*
            Disable Enable
          FreeScape*
             Off, ~, ", #, $, /, \, ?, {, }, |
          Job Timeout
            └─0 to 3600 (sec.)
            Print PS Errors
          Pure Black Text
          Rlack Overprint
          RGB Source Profile
            SRGB, Gamma 1.5, Gamma 1.8, Gamma 2.4, None
           CMYK Simulation Profile
            JapanColor(Canon), U.S. Web Coated
v1.00(Canon), Euro Standard v1.00(Canon), None
         Use Grayscale Profile
            └─Off. On
              Text/Graphics/Image
                          Normal, Photo, TR Normal, TR Photo
            Matching Method
—Perceptual, Saturation, Colorimetric
                    -Error Diffusion
                          └─Off, On
                        Resolution/Gradation
                               -Text
                                      Resolution, Gradation
                                      Resolution, Gradation
         Composite Overprint
         Grayscale Conversion Srayscale Conversion Srayscale
           PS Password Settings
            SystemParamsPassword
StartJobPassword
naging Settings
Halftones
            Gradation, Error Diffusion
Enlarge/Reduce to Fit Paper Size
            Off, Or
       -Enlarge Print Area
            └─<mark>Off</mark>, On
        -N on 1

-Off, 2 on 1, 4 on 1, 6 on 1, 8 on 1, 9 on 1, 16 on 1
            └─Off, Auto
       -Pure Black Text
        Black Overnrint
            └─Off. On
            SRGB, Gamma 1.5, Gamma 1.8, Gamma 2.4, None
         CMYK Simulation Profile
              ☐ JapanColor(Canon), U.S. Web Coated
                     v1.00(Canon), Euro Standard v1.00(Canon), None
            └─Off, On
        Output Profile
                 - Text/Graphics/Image
                           Normal, Photo, TR Normal, TR Photo
             Perceptual, Saturation, Colorimetric
                         Off, On
                               —Text

──Resolution, Gradation
                                        Resolution, Gradation
```

```
ightness 85 to 100 to 115 (%)
                      nposite Overprint
                    Gravecale Conversion

—sRGB, NTSC, Uniform RGB
                   Matching Method
                    General, Perceptual, Colorimetric, Vivid Photo
                   Halftones
                     Error Diffusion
                           └─Off, On
                        -Resolution/Gradation
                                 Resolution, Gr
                               Image
Resolution, Gradation
                     Text/Graphics/Image
                           └─Off, On
                  -Grayscale Conversion
                     Text/Graphics/Image
                           □sRGB, NTSC, Uniform RGB
                   Paper Save
                     Coff. On
        DL Selection (Plug and Play)
        Network
FAX*, UFR II, UFR II (V4), PCL6*, PCL6 (V4)*, PS*
              UFR II, UFR II (V4), PCL6*, PCL6 (V4)*, PS*
Settings marked with "*" may not be displayed depending on the model you are using, options, or other setting items.
```

```
Restrict New Destinations
Off, On
         Restrict Resending from Log
           └─Off, On
        Confirm When Coded Dial TX
         Confirm Dest. Before Sending
         Off, On, Only for Sequential Broadcast
Register Unit Name
     E-Mail Settings
               Change Default Settings (E-Mail)
                                   ge Default Setunge ,
-Scan Size

L—LTR, LGL, STMT, EXEC,
FOOLSCAPFOLIO, OFICIO, LETTER
(Government), LEGAL (Government), LEGAL
(India), FOOLSCAP (Australia), OFICIO
(Brazil), OFICIO (Mexico), A4, A5R, B5
                                                      -PDF (Compact)
                                                        -PDF (Compact/OCR)
                                                      -PDF (OCR)
                                                        -Set PDF Details
                                                               PDF/PDF (Compact)/PDF
(Compact/OCR)/PDF (OCR)
                                                                                       -Encryption
                                                                                                          -None, Acrobat 7.0 or
Later/128-bit AES,
Acrobat 9.0 or
                                                                                                          Equivalent/256-bit AES*,
Acrobat 10.0 or
                                                                                                            Equivalent/256-bit AES
                                                                                         -Digital Signatures
                                                                                                 None Ton Left
                                                       -JPFG
                                           TIFF
                                                       -Set TIFF Details
                                                              Divide into Pages
                                             └─Nine Levels
                                         Original Orientation
                                              Portrait, Landscape
                                         Original Type
                                             ☐ Text. Text/Photo. Photo
                                           2-Sided Original<sup>*</sup>
Off, Book Type, Calendar Type
                                      -Sharpness
-Seven Levels
                                        -Data Size
                                            Small: Memory Priority, Standard, Large: Image Quality Priority
                                          Subject/Message
                                            Subject Message
                                       Reply To
-Reply To
-Reply To
-Reply To
-Reply To
-Reply To
                                         Priority
                                             Low, Standard, High
                        Link Mobile Device Addr. Book
                              Link Mobile Device Address Book
                                             Off
On
                                                              └─Use Remote UI Access PIN └─Off, On
       I-Fax Settings
                      -Change Default Settings (I-Fax)
                                       -Scan Size

└─LTR, LGL, STMT, EXEC,

FOOLSCAP/FOLIO, OFICIO, LETTER
                                                         (Government), LEGAL (Government), LEGAL
(India), FOOLSCAP (Australia), OFICIO
(Brazil), OFICIO (Mexico), A4, A5R, B5
                                            Density
Nine Levels
                                        Original Type
Text, Text/Photo, Photo
                                          2-Sided Original C-Sided Original C-Side
                                        Sharpness
Seven Levels
                                            — Subject
— Message
                                        Reply To
None, Specify from Address Book
                                Add TX Terminal ID
                                           Off
On
Print Position
                                                                                 Inside Image Area
     File Settings
           Change Default Settings (File)
```

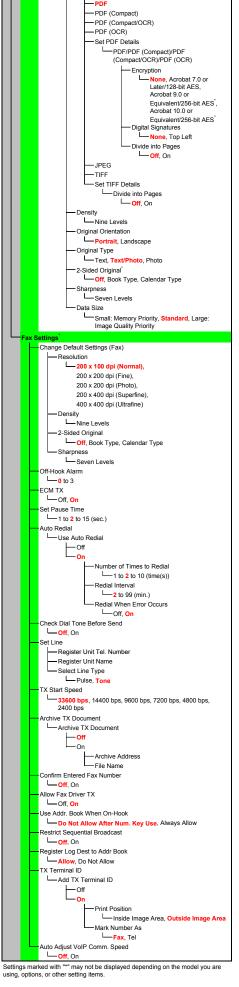
Scan Size

LTR. LGL. STMT. EXEC.

FOOLSCAP/FOLIO, OFICIO, LETTER

(Brazil), OFICIO (Mexico), A4, A5R, B5

(Government), LEGAL (Government), LEGAL (India), FOOLSCAP (Australia), OFICIO



n Settings

```
Set Fax/I-Fax Inbox
         Fax Memory Lock Settings
               Use Memory Lock
                      Off
On
                                  Use Fax Preview Off, On
                                 Report Print
Off, On
                                 -Set Memory Lock Time
                                   └─ Off, On
                                 -Memory Lock Time
                                   Memory Lock Start ......
Memory Lock End Time
    Continue Print. When Cart. Low
        └─Off, On
I-Fax Settings
  Print on Both Sides
           Off, On
   RX Print Size
        LTR. LGL. FOOLSCAP/FOLIO, OFICIO, LETTER
            (Government), LEGAL (Government), LEGAL (India), FOOLSCAP (Australia), OFICIO (Brazil), OFICIO (Mexico),
    Print on Both Sides
        └─Off. On
     FCM RX
        Off, On
     Incoming Ring

☐Use Incoming Ring
             se Inco...
Off
On
Number of Rings
1 to 2 to 99
                              1 to 2 to 99 (time(s))
            se Remote
Off
On
Remote RX ID
-00 to 25
          -Use Remote RX
                              ─_00 to 25 to 99
```

Menu Route Map

```
Switch to Auto RX
                     Jse Switch to

Off

On

Ring Time Until Auto RX

1 to 15 to 99 (sec.)
                    -Use Switch to Auto RX
              RX Start Speed
                33600 bps, 14400 bps, 9600 bps, 7200 bps, 4800 bps, 2400 bps
              Use Reduce RX Size
                Use Reduce RX Size
                                   -Reduction Ratio
                                      Auto, 97%, 95%, 90%, 75%
                                   -Reduction Direction
                                      Vertical/Horizontal, Vertical Only
              Print RX Page Footer
                Off, On
Forwarding Settings
                    -Forwarding Function
                              Off
On
                                     Forwarding
File Name
                                           Forwarding Destination
                     -Print Images

— Off, On, Only When Error Occurs
                     Store Images in Memory
                       Off, Only When Error Occurs
Settings marked with "*" may not be displayed depending on the model you are using, options, or other setting items.
```

```
Scan and Store Settings
    -USB Memory Settings
         USB Memory Settings

— Change Default Settings (USB Memory)

— Scan Size

L—LTR_LGL, STMT, EXEC,
FOOLSCAP/FOLIO, OFICIO, LETTER
(Government), LEGAL (Government),
LEGAL (India), FOOLSCAP (Australia),
OFICIO (Brazil), OFICIO (Mexico), A4,
A5R, B5

■ File Format
                          ile Format
                               -PDF
                              -PDF (Compact)
                              -PDF (Compact/OCR)
                             -PDF (OCR)
                              -PDF (UCK)
-Set PDF Details
-PDF/PDF (Compact)/PDF
(Compact/OCR)/PDF (OCR)

    Encryption

                                                   None, Acrobat 7.0
                                                        or Later/128-bit
AES, Acrobat 9.0
                                                        or Equivalent/256-
                                                       bit AES*, Acrobat
10.0 or
Equivalent/256-bit
AES*
                                                -Digital Signatures

└──None, Top Left
-Divide into Pages

└──Off, On
                               -JPEG
                               -TIFF
                           Set TIFF Details
                                  Divide into Pages
                       -Original Orientation

—Portrait, Landscape
                       2-Sided Original*
Off, Book Type, Calendar Type
                         Sharpness
Seven Levels
                       -Data Size
                          Small: Memory Priority, Standard,
Large: Image Quality Priority
    ess Stored Files Settings
        Change Default Settings (Memory Media Print)
                  Multi-Purpose Tray, Drawer 1, Drawer 2*
                Number of Copies
                2-Sided Printing

Off, Book Type, Calendar Type
               Set JPEG/TIFF Details
                       -Brightness

└-Five Levels
                       -N on 1

└── Off, 2 on 1, 4 on 1
                      Original Type
Photo Priority, Text Priority
                        Halftones
                           Gradation, Error Diffusion
                 Set PDF Details
                      Brightness
                           Seven Levels
                      -N on 1
-Off, 2 on 1, 4 on 1, 6 on 1, 8 on 1, 9 on 1, 16 on 1
                        L—All Pages, Specified Pages
Enlarge/Reduce to Fit Paper Size
L—Off, On
                       Enlarge Print Area
                       - Print Comments
                          └─Off, Auto
                       Other Settings
                           Halftones
Error Diffusion
                                            Off, On
                                              —Text

∟_R
                                                 Graphics
                                                  Resolution,
                                Pure Black Text
                               -Black Overprint
                                  └─Off, On
                                 RGB Source Profile
                                  sRGB, Gamma 1.5, Gamma 1.8,
Gamma 2.4, None
                               -CMYK Simulation Profile
                                   JapanColor ( Canon ), U.S. Web
Coated v1.00 ( Canon ), Euro
                                        Standard v1.00 (Canon), None
                                Use Grayscale Profile
                                   Off, On
                                Output Profile
                                              Normal, Photo, TR Nor
TR Photo
                                          Normal, Photo, TR N
                                           Normal, Photo, TR N
TR Photo
                                -Matching Method
                                  Perceptual, Saturation,
Colorimetric
```

```
composite Overprint
                                           sRGB, NTSC, Uniform RGB
                                          Print Quality
                                                     Fine Adjust

Yellow/Magenta/C
                                                             yan/Black
                                                               High/Medium/
                                               Toner Save
Off, On
                                               Density Fine Adjustment
Five Levels
                                               -Resolution
                                                 1200 dpi, 600 dpi
                                               -Special Smoothing Mode
                                                  Mode 1, Mode 2, Mode 3, Mode 4, Mode 5, Mode
                                                 oner Volume Correction
                                                  Standard, Gradation
Priority, Text Priority
                                               -Line Control
                                                 Resolution Priority
Gradation Priority
                                                 Width Adjustment
                                                  Off
On
                                                         Text, Line, Text and
                                                    anced Smoothing
                                                      -Advanced Smoothing
                                                        Off, Level 1, Level 2
                                                       Apply to Graphics Off, On
                                                      Apply to Text Off, On
                                                     dation Smoothing
                                                      Gradation Smoothing
Off, Level 1, Level 2
                                                      Apply to Graphics
                                                      Apply to Images*
                    -Default Display Settings
                      Preview Thumbnail Details
                     File Sort Default Settings
                       Name (Ascending), Name (Descending), Date/Time (Ascending), Date/Time (Descending)
                     File Name Display Format
                      Short File Name, Long File Name
           Use Scan Function
Off, On (MF746Cdw / MF745Cdw)
                    Off, On (MF743Cdw / MF741Cdw)
              Use Print Function

Off, On (MF746Cdw / MF745Cdw)
                  Off, On (MF743Cdw / MF741Cdw)
Settings marked with "*" may not be displayed depending on the model you are using, options, or other setting items.
```

Secure Print
Use Secure Print
On
Restrict Printer Jobs
Off, On
Secure Print Deletion Time
10 to 30 to 240 (min.)

Set Destination

Address Book PIN

```
User Management

System Manager Information Settings

System Manager ID and PIN

System Manager ID

System Manager PIN

System Manager PIN

System Manager PIN

System Manager PIN

Department ID Management

Off

On

Allow Print Jobs (Unknown IDs)

—Off, On

—Allow Scan Jobs (Unknown IDs)

—Off, On

Allow Black & White Copy Jobs

—Off, On
```

```
Device Management

Device Information Settings

Device Name
Location

Select Country/Region

United States (US), Canada (CA), Brazil (BR), Mexico (MX), Other

Display Job Log

Off. On

Use NFC

Off. On

Display Consumables Information (RUI/Toner Status)

Displ. Cnsmbls. Purch. Bln.(RUI)

Off. On

Toner Status Settings

Off. On

Displ. Consmbls. Purchase Bln.

Off. On

Notify to Check Paper Settings

Off. On

Canon Genuine Mode

Off. On

Canon Genuine Mode

Off. On

Settings marked with *** may not be displayed depending on the model you are
```

Settings marked with "" may not be displayed depending on the model you are using, options, or other setting items.

```
License/Other / Remote UI Settings/Update Firmware

Register License'

Remote UI Settings

Use Remote UI

Use Remote UI

Use TLS

Off

On

Restrict Access

Off

On

Remote UI Access PIN

Update Firmware

Via PC

Via Internet

Version Information

Settings marked with "" may not be displayed depending on the model you are using, options, or other setting items.
```

```
Data Management

ImportExport

Import
Export

Export

— Enable Prod. Ext'd Survey Prog.

— Off, On

— Initialize Key and Certificate

Initialize Menu

— Preferences
— Adjustment/Maintenance
— Function Settings
— Set Destination
— Management Settings
Initialize All
```

```
Security Settings

Authentication/Password Settings

Lockout

Enable Lockout

Off

On

Lockout Threshold

Lockout Period

Lockout Period

Prohibit Use of Weak Encrypt.

Off

On

Prohibit Weak Encryp. Key/Cert.

Off, On

Verify System at Startup

Off, On
```

Initialize All Data/Settings