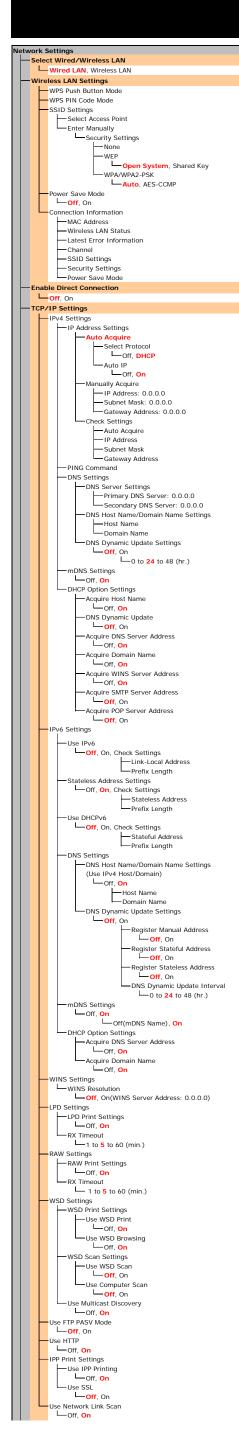

Menu Route Map

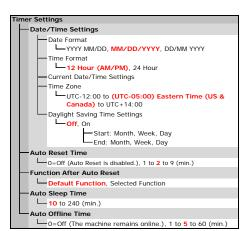


```
-LPD

___1 to 515 to 65535
          RAW 1 to 9100 to 65535
          WSD Multicast Discovery
1 to 3702 to 65535
            └─1 to 80 to 65535
          Multicast Discovery
           └─1 to 427 to 65535
          POP3 ____1 to 110 to 65535
          SMTP

1 to 25 to 65535
          -SNMP
           L1 to 161 to 65535
     MTU Size
      ___1300, 1400, 1500
 SNMP Settings
     SNMPv1 Settings
      SNMPv3 Settings
     Acquire Printer Management Information from Host
Waiting Time for Connection at Startup
  o to 300 (sec.)
 Ethernet Driver Settings
   MAC Address
     Auto Detect
               -Communication Mode
                 └─Half Duplex, Full Duplex
               -Ethernet Type
                 ☐ 10BASE-T, 100BASE-TX
IEEE 802.1X Settings
Device Settings Management On/Off
 └─Off, On
Initialize Network Settings
```





```
Common Settings

Drawer Auto Selection On/Off

Copy

Multi-Purpose Tray

Off, On

Drawer 1

Loff, On

Printer

Drawer 1

Loff, On

Drawer 2*

Loff, On

Drawer 2*

Loff, On

Drawer 2*

Loff, On

Drawer 2*

Loff, On

Drawer 1

Loff, On

Drawer 1

Loff, On

Drawer 1

Loff, On

Drawer 2*

Loff, On

Drawer 2*

Loff, On

Drawer 1

Loff, On

Drawer 2*

Loff, On

Drawer 1

Loff, On

Drawer 2*

Loff, On

Drawer 1

Drawer 1

Drawer 1

Drawer 1

Drawer 1

Drawer 1

Drawer 2

Drawer 2'

Drawer 3'

Drawer 4'

Drawer 3'

Drawer 4'

Drawer 4'

Drawer 5'

Drawer 5'

Drawer 6'

Drawer 6'

Drawer 6'

Drawer 6'

Drawer 6'

Drawer 6'

Drawer 7'

Drawer 7'

Drawer 1'

Drawer 1'
```

Settings marked with an asterisk (*) are only available when the optional paper drawer (drawer 2) is attached.

```
Number of Copies
                 riginal Type
Text/Photo/Map (Speed), Text/Photo/Map,
Text/Photo/Map (Quality), Printed Image, Text
                 Off, 1-Sided->2-Sided, 2-Sided->2-Sided, 2-Sided->1-Sided, Original/Finishing Type
                 Copy Ratio Custom Ratio, 100% (Direct), 400% (Max), 200%, 129% STMT->LTR, 78% LGL->LTR, 64% LTR->STMT, 50%, 25% (Min)
                'aper

Multi-Purpose Tray, Drawer 1, Drawer 2*,

Auto Select Paper (LTR/LGL)
                N on 1
Off, 2 on 1, 4 on 1, ID Card Copy, Select Layout
               Sharpness
-7 Levels
                 Color Balance
                      Cyan
L 17 Levels
                      Fine Adjust
                                     High: 17 Levels
                                    -Medium: 17 Levels
-Low: 17 Levels
                                     -----
--High: 17 Levels
                                     -Medium: 17 Levels
                                 High: 17 Levels
                                 Low: 17 Levels
                                   High: 17 Levels
                                    -Medium: 17 Levels
                                  Low: 17 Levels
Settings marked with an asterisk (*) are only available when the optional paper drawer (drawer 2) is attached.
```

Select Line Type Pulse, Tone Off-Hook Alarm └─0 to 3 mmunication Management Settings TX Start Speed 33600 bps, 14400 bps, 9600 bps, 7200 bps, 4800 bps, 2400 bps -RX Start Speed 33600 bps, 14400 bps, 9600 bps, 7200 bps, 4800 bps, 2400 bps —Archive TX Document ☐Off, On X Function Settings Change Default Setting Resolution 200 x 100 dpi (Normal), 200 x 200 dpi (Fine), 200 x 200 dpi (Photo) 200 x 400 dpi (Superfine), 400 x 400 dpi (Ultrafine) -Density -9 Levels -2-Sided Original

Off, Book Type, Calendar Type -Sharpness Register Unit Name (Fax) Set Pause Time 1 to 2 to 15 (sec.) Auto Redial └─Off, Or Number of Times to Redial Redial Interval -Redial When Error Occurs TX Terminal ID —Print Position ☐Inside Image Area, -Mark Number as: TEL/FAX L-FAX. TEL Check Dial Tone Before Sending Off, On Allow Fax Driver TX

Off, On Confirm Entered Fax Number -Restrict Sequential Broadcast Off, Confirm Sequential Broadcast, Reject Sequential Broadcast Initialize Default Settings RX Function Settings ncoming pure

Off, On

1 to 2 to 99 (times) Incoming Ring Remote RX Remote №A

—Off, On

—00 to 25 to 99 Switch to Auto RX Off, On ____ 1 to 15 to 99 (sec.) Memory Lock Settings Memory Lock PIN Report Print Off On -Memory Lock Start Time Memory Lock End Time RX Print Settings Print on Both Sides Reduce RX Size └─Off, Or —Ratio —Auto, 97%, 95%, 90%, 75% Direction
Vertical/Horizontal, Vertical Only Off, On Continue Printing When Amount in Cartridge Is Low orwarding Settings Enable Forwarding Settings Off, On, Only When Error Occurs Store Images in Memory

Off, Only When Error Occurs

Basic Settings

Menu Route Map

```
Change Default Settings
         Scan Size
          LTR, LGL, STMT
         File Format

PDF, PDF (Compact), PDF (Compact/OCR),
              PDF (OCR), JPEG, TIFF,
Set PDF Details*1
                   - Encryption Level
                           None,
Acrobat 7.0 or Later/128-bit AES,
                           Acrobat 9.0 or Equivalent/256-bit AES*2,
                           Acrobat 10.0 or Equivalent/256-bit AES*2
                     Digital Signatures
                         None, Top Left
        Original Orientation
           Portrait, Landscape
         Original Type

Text, Text/Photo, Photo
        -2-Sided Original

Off, Book Type, Calendar Type
         Sharpness
          └-7 Levels
  Small: Memory Priority, Standard,
Large: Image Quality Priority
Initialize Default Settings
   Change Default Settings
         Scan Size
          LTR, LGL, STMT
         File Format
           — PDF, PDF (Compact), PDF (Compact/OCR),
              PDF (OCR), JPEG, TIFF,
              Set PDF Details*1
                   Encryption Level
                           Acrobat 7.0 or Later/128-bit AES,
                           Acrobat 9.0 or Equivalent/256-bit AES*2,
                           Acrobat 10.0 or Equivalent/256-bit AES*2
                    Digital Signatures
                          None. Top Left
        Density
9 Levels
        Original Orientation
           Portrait, Landscape
         Original Type
Text, Text/Photo, Photo
         2-Sided Original

— Off, Book Type, Calendar Type
         Data Size
          Small: Memory Priority, Standard
Large: Image Quality Priority
         Subject/Message
            —Subject

—Subject

—Attached Image
               Message
         Reply To

None, Specify from Address Book
        Priority
           Low. Standard, High
     X Function Settings
Change Default Settings
              Scan Size
                Density
___9 Levels
               Original Type

Text, Text/Photo, Photo
              -2-Sided Original

Off, Book Type, Calendar Type
               Sharpness
7 Levels
                   ─Subject

—Attached Image
                   - Message
              Reply To
                 None, Specify from Address Book
       TX Terminal ID
          Off
On
                Print Position

Inside Image Area,
Outside Image A
        -Initialize Default Settings
  RX Print Settings
        -Print on Both Sides
             Off, On
        -RX Print Size

    Matter (GL, LTR, OFICIO, Brazil-OFICIO, Mexico-OFICIO, Government-LTR, Government-LGL, FOOLSCAP, AUS-FOOLSCAP, India-LGL

        Scan Size
          LTR, LGL, STMT
         PDF (OCR), JPEG, TIFF,
Set PDF Details*1
                   Encryption Level
                           Acrobat 9.0 or Equivalent/256-bit AES*2
                           Acrobat 10.0 or Equivalent/256-bit AES*.
                    Digital Signatures
                         -None, Top Left
        Original Orientation
          Portrait, Landscape
           Text, Text/Photo, Photo
          Off, Book Type, Calendar Type
         Sharpness
          7 Levels
           Small: Memory Priority, Standard,
   Initialize Default Settings
     Gamma 1 0 Gamma 1 4 Gamma 1 8
   PDF (Compact) Image Quality Level
      Image Level in Text/Photo Mode or Photo Mode
          Data Size Priority, Normal
              Image Quality Priority
        -Image Level in Text Mode
           ☐ Data Size Priority, Normal
              Image Quality Priority
Acrobat 9.0 or Equivalent, Acrobat 10.0 or Equivalent
```

Settings marked with (*2) are available at a time, depending on the

PDF encryption setting

```
Memory Media Print Settings
              aper

Multi-Purpose Tray, Drawer 1, Drawer 2*
               └─Off, 2 on 1, 4 on 1
             2-Sided Printing
             └─ Off, Book Type, Calendar Type
Set JPEG/TIFF Details
                  -Print Date
                   Print File Name
                     Coff. On
                   Original Type
                      Photo Priority, Text Priority
                   -Haiftones

└─ Gradation, Error Diffusion
             Set PDF Details
                   Brightness
7 Levels
                  -Enlarge/Reduce to Fit Paper Size
-Off, On
-Enlarge Print Area
                     └─<mark>Off</mark>, On
                   Print Comments
Off, Auto
                   Other
                           Error Diffusion
                                  └─Off, On
                         -Pure Black Text
                            └─Off, On
                         Black Overprint
                          RGB Source Profile
                           sRGB, Gamma 1.5, Gamma 1.8,
Gamma 2.4, None
                         -CMYK Simulation Profile
                            └─ JapanColor(Canon),
                                U.S. Web Coated v1.00(Canon)
                                Furo Standard v1.00(Canon). None
                         -Use Grayscale Profile

└─ Off, On
                          Output Profile

Normal, Photo, TR Normal,
                         TR Photo

-Matching Method
                            Perceptual, Saturation.
                         RGB Pure Black Process
                          L—Off, On
CMYK Pure Black Process
                            └─Off, On
                          Composite Overprint
Off, On
                          Advanced Smoothing
Advanced Smoothing
Off, Smooth 1, Smooth 2
                                Apply to Graphics
                               Apply to Text
                         -Grayscale Conversion
                           SRGB, NTSC, Uniform RGB
                          Print Quality

Density
                                   Density: 17 levels
Fine Adjust
                                        High: 17 levels

Medium: 17 levels
                                        Low: 17 levels
                                      Toner Save Off, On
                                      Special Smoothing Mode

Mode 1, Mode 2, Mode 3,
Mode 4, Mode 5, Mode 6
                                       Line Control
                                         Resolution Priority
                                            Gradation Priority
         efault Display Settings
        Details, Images
               ame (Ascending), Name (Descending),
            Date/Time (Ascending), Date/Time (Descending)
            Name Display Format
        Short File Name, Long File Name
       Initialize Default Set
Settings marked with an asterisk (*) are only available when the optional paper drawer (drawer 2) is attached.
```

```
ritize Driver Settings When Printing
    Multi-Purpose Tray
     Multi-Fui poss.

Offr, On

Force Output, Display Error
     Off, On
Force Output, Display Error
     Orawer 2*1

└─Off, On
              Force Output, Display Error
1 to 99 (Copies)
Off, On
    Default Paper Size
     LTR. LGL. STMT. EXEC. No. 10 (COM10).
         Monarch, A4, A5, B5, DL, ISO-C5
    Default Paper Type

— Plain 1 (16 lb Bond-19 lb Bond [60-74 g/m²]),
         Plain 2 (19 lb Bond-22 lb Bond [70-84 g/m<sup>2</sup>])
         Plain 3 (20 lb Bond-23 lb Bond [75-90 g/m²]),
         Recycled, Color,
         Heavy 1 (23 lb Bond-31 lb Bond [86-119 g/m<sup>2</sup>]),
         Heavy 2 (32 lb Bond-34 lb Bond [120-128 g/m²]),
         Heavy 3 (35 lb Bond-60 lb Cover [129-163 g/m2])
         Coated 1 (27 lb Bond-29 lb Bond [100-110 g/m²]),
Coated 2 (32 lb Bond-34 lb Bond [120-130 g/m²]),
         Coated 3 (58 lb Cover-60 lb Cover [155-165 g/m<sup>2</sup>]),
          Coated 4 (78 lb Cover-81 lb Cover [210-220 g/m²]),
         Transparency, Labels, Envelope
int Quality*2
          Yellow
17 Levels
          Density (Fine Adjust)
            High: 17 Levels
               -Medium: 17 Levels
            Low: 17 Levels
          Magenta
              High: 17 Levels
              -Low: 17 Levels
              High: 17 Levels
           Medium: 17 Levels
Low: 17 Levels
         -Black
               High: 17 Levels
              -Medium: 17 Levels
               -Low: 17 Levels
    Toner Save 

└─Off, On
     High 1, High 2
    Special Smoothing Mode

Mode 1, Mode 2, Mode 3, Mode 4,
Mode 5, Mode 6
    Line Control

Resolution Priority, Gradation Priority
    Binding Location
Long Edge, Short Edge
     -1.90 to ±0 to +1.90 (inches) or
          -50.0 to ±0 to +50.0 (mm)
    Offset Short Edge (Front)
-2.00 \text{ to } \pm 0 \text{ to } +2.00 \text{ (inches) or}
          -50.0 to ±0 to +50.0 (mm)
     Offset Long Edge (Front)

-2.00 to ±0 to +2.00 (inches) or
          -50.0 to ±0 to +50.0 (mm)
     Offset Short Edge (Back)
-2.00 to ±0 to +2.00 (inches) or
          -50.0 to ±0 to +50.0 (mm)
    Offset Long Edge (Back)
     -2.00 to ±0 to +2.00 (inches) or
          -50.0 to ±0 to +50.0 (mm)
        or Skip*2
UOff, On
5 to 15 to 300 (sec.)
Auto, PS, PCL
Auto (Color/B&W), Color, Black and White
  dation Settings*2
     Gradation
Off, Smooth 1, Smooth 2
    Apply to Graphics

Off, On
    Apply to Images
     ressed Image Output*2
Output, Display Error
  Paper Save
     Portrait, Landscape
     └─0 to 104
    Point Size

___4.00 to 12.00 to 999.75 (point)
     _____0.44 to 10.00 to 99.99 (cpi)
     Form Lines

5 to 60 to 128 (lines)

—ARABIC8, DESKTOP, GREEK8, HEBREW7,

         HEBREW8, ISO4, ISO6, ISO11, ISO15, ISO17,
         ISO21, ISO60, ISO69, ISOCYR, ISOGRK,
         ISOHER ISOLI ISOLI ISOLI ISOLI IEGAL
          MATH8, MCTEXT, MSPUBL, PC775, PC8, PC850
         PC851, PC852, PC862, PC864, PC866, PC8DN,
         PC8GRK, PC8TK, PC1004, PIFONT, PSMATH,
         PSTEXT, ROMANS, VNINTL, VNMATH, VNUS,
         WIN30, WINARB, WINBALT, WINCYR, WINGRK,
         WINL1, WINL2, WINL5
    Custom Paper
     Jnit of Measure

Millimeters, Inches
      ☐ 3 1/16 to 8 7/16 (inches) or 77 to 215 (mm)
     5 to 13 15/16 (inches) or 127 to 355 (mm)
    Append CR to LF
```

└─Yes, No Enlarge A4 Print Width
Off, On

```
-Error Diffusion
      Resolution/Gradation
         Text
Resolution, Gradation
          -Graphics
            Resolution, Gradation
           Image Resolution, Gradation

— sRGB, Gamma 1.5, Gamma 1.8,

          Gamma 2.4
     -Graphics
       SRGB, Gamma 1.5, Gamma 1.8,
          Gamma 2.4
       nage

sRGB, Gamma 1.5, Gamma 1.8,
       Normal, Photo
     Graphics
Normal, Photo
    -Image

└── Normal, Photo
 Matching Method
     -Text Perceptual, Saturation, Colorimetric
        Perceptual, Saturation, Colorimetric
 Gray Compensation
       Off, On
     Image Off. On
CMS (Matching) Selection
  Printer, Host
  -Text
    -Graphics

└─Gamma, CMS
    -Image

└─Gamma, CMS
     ma Correction
    -Image
- 1.0, 1.4, 1.8, 2.2
Advanced Smoothing
    Advanced Smoothing
Off, Smooth 1, Smooth 2
     Apply to Graphics
Off, On
     -Apply to Text
       Off. On
BarDIMM*
 Enable, Disable
 reeScape
Off, ~, ", #, $, /, \, ?, {, }, |
Job Timeout
 └─ 0 to 3600 (sec.)
 Print PS Errors
Off, On
 Pure Black Text
Black Overprint

Off, On
RGB Source Profile
 sRGB, Gamma 1.5, Gamma 1.8,
     Gamma 2.4, None
 CMYK Simulation Profile
  ☐ JapanColor(Canon),
     U.S. Web Coated v1.00(Canon),
     Euro Standard v1.00(Canon), None
Use Grayscale Profile
    .
— Normal, Photo, TR Normal, TR Photo
Matching Method
 Perceptual, Saturation, Colorimetric
RGB Pure Black Process
CMYK Pure Black Process
 └─Off, On
  - Error Diffusion
       └─Off, On
     -Resolution/Gradation
           Graphics
             Resolution, Gradation
          Brightness — 85 to 100 to 115 (%)
 composite Overprint
 Advanced Smoothing
    —Advanced Smoothing

☐Off, Smooth 1, Smooth 2
     Apply to Graphics
Off, On
    —Apply to Text

☐ Off, On
sRGB, NTSC, Uniform RGB
```

Settings marked with asterisk (*1) are only available when the optional paper drawer (drawer 2) is attached. Settings marked with (*2) are only available for the MF729Cdw

Menu Route Map

Auto Adjust Gradatio Full Adjust Quick Adjust Adjust Copy Image Auto Correction Settings Auto Adjust Image Regularly └─Off, On Correct Print Color Mismatch When Main Power is ON └─Off. On Correct Print Color Mismatch Display Timing for Cartridge Preparation Notification └─1 to 20 to 99 (%) ck Text Processing for Color Feeder _____7 Levels Platen Glass L 7 Levels Special Processing Special Paper Processing Manual Back Side Settings (for 2-Sided Only) Multi-Purpose Tray Off, On Drawer 1 └─Off, On Drawer 2* └─Off, On Rough Paper Settings Multi-Purpose Tray └─Off, On Drawer 1 └─Off, On Drawer 2* - Envelope Cling Prevention └─Off, On Envelope Switch Envelope 1, Envelope 2 Special Mode P Clean Fixing Assembly -Clean ITB Clean Feeder

Settings marked with an asterisk (*) are only available when the optional paper drawer (drawer 2) is attached.

```
System Management Settings
              System Manager ID
System Manager PIN
             System Manager Name
        Device Name
Location
        epartmen.
Off, On
                nent ID Management On/Off
            Use SSL Off, On
              Use IPSec
              └─Off, On
              Pv4 Address Filter
               Outbound Filter
               Inbound Filter
                     └─Off, On
              Pv6 Address Filter
               Outbound Filter
                Inbound Filter
                     └─Off, On
              MAC Address Filter
                  Outbound Filter
                    └─Off, On
               Inbound Filter
                    └─<mark>Off</mark>, On
            United States (US), Canada (CA), Brazil (BR),
Mexico (MX), Other
            Use Remote UI
               emote UI Access Security Settings
             Remote UI Access PIN
         uto Online for Remote Scan
        Off, On
        Address Book PIN
             Restrict New Destinations

Off, On
               estrict Resending from Log
              └─Off, On
             Coded Dial TX Confir
              v Job Log
        Off, On
        se as USB De
        Off, On (MF729Cdw) / Off, On (MF726Cdw)
            ory Media Print On/Off
        Off, On (MF729Cdw) / Off, On (MF726Cdw)
        nable Product Extended Survey Program
Off, On
        Display Consumables Information (RUI/Toner Status)

Display Consumables Purchase Button (RUI)

Off, On
            Toner Status Settings

Off, On (Consmbls. Purchase Btn.)
Off, On
               Canon Mobile Scanning
        Off, On
              Enable Google Cloud Print
             Google Cloud Print Registration Status
        Import
        Off, On(Secure Print Deletion Time)
        Mac OS, Windows, Other
              Fax, UFR II LT, UFR II LT (V4), PCL5*, PCL6*, PS*
            USB
Fax, UFR II LT, UFR II LT (V4), PCL5*, PCL6*, PS*
        Via PC
Via Internet
Version Information
       Register License
nitialize Key and Certificate
       nitialize Address Book
        Preferences
Timer Settings
        Timer Settings
Common Settir
Copy Settings
Fax Settings
Scan Settings
              Common Settings
             Memory Media Print Settings
             Printer Settings
System Management Settings
              - Network Settings
- Enable NFC
                  -System Manager Information Settings
                  - Device Information Settings
                   - Department ID Management On/Off
                  Security Settings
                  Remote UI Settings

Auto Online for Remote Scan
                 Restrict TX Function
                  - Authentication Settings for Send Function

    Display Job Log
    Use as USB Device
                  -Store to USB Memory
                  - Memory Media Print On/Off
                  - Enable Product Extended Survey Program

    Information for Purchasing Consumables
    Enable Canon Mobile Scanning

                  - Google Cloud Print Settings
                  Notify to Check Paper Settings
                Secure Print Settings
                  - Select OS for USB Connected PC
                 -PDL Selection (Plug and Play)
                   Initialize All
               nitialize All
```

Settings marked with an asterisk (*) are only available for the MF729Cdw.